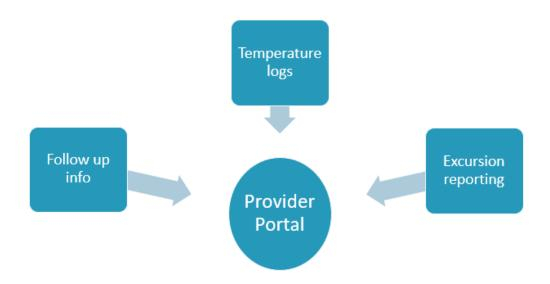
Guide to Using the Provider Portal in REDCap

Purpose: Help providers understand the new guidelines for submitting temperature logs to the Office of Immunization

Providers who are enrolled in the Adult Vaccine Program (AVP) and Childhood Vaccine Program (CVP) are required to submit temperature logs monthly for storage units that they store state supplied vaccines in. A link will be sent to the primary and backup vaccine coordinator(s) at each facility via an automated email on December 1st. The email will come from <a href="https://www.waccines.org/wa

What is the Provider portal?

The provider portal is a landing page that allows the submission of temperature logs, reporting excursions, and submitting follow up information requested by the programs in one place.



How to submit Temperature Logs in the Portal:

1. Select the link to REDCap that is sent via email on the first of the month. (If it is bookmarked it in the browser, it will be the same link).

2. The facility PIN (WAIIS ID) will be requested on the landing page. The previous months submissions can be viewed and there will be a link at the bottom titled *submit temperature monitoring survey*.



3. Select monthly temperature log and select the month and year. Additional notes can be added at the bottom. Click submit when complete.



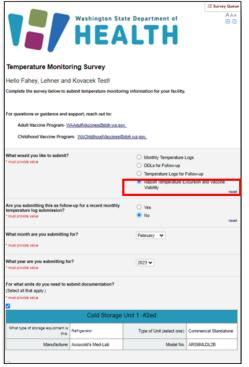
4. The storage unit(s) associated with the provider agreement on file will appear. Make sure that the temperature log is uploaded under the correct storage unit.



How to report an excursion in the Portal:

- It will be a requirement that all temperature excursions be reported through the portal.
 Excursions can be submitted with temperature logs or entered when they occur. It is highly recommended that excursions are entered as soon as they happen since the documentation is available.
- 2. Select Report

 Temperature Excursion
 and Vaccine Viability,
 the month and year,
 and the associated
 storage unit. Additional
 fields will populate to
 complete the
 submission.





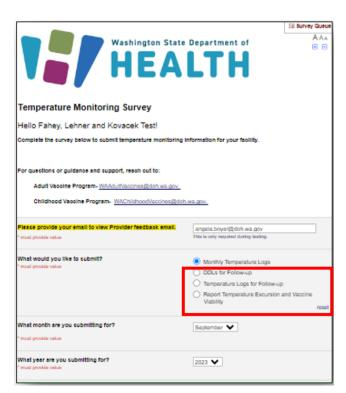
Page 3 of 5

Submitting follow up information in the portal:

1. If additional information is required for a temperature log, an email will be sent from the program with a request for information (including the specific storage unit).



- 2. Depending on the request, select one of the following options:
 - a. Digital Data Log (DDLs) for Follow-up
 - b. Temperature Logs for follow-up
 - c. Report Temperature Excursion and Vaccine viability
- 3. Respond to the remaining questions that appear.



If there are any questions or technical issues, please contact the program at WAAdultVaccine@doh.wa.gov or WAChildhoodVaccines@doh.wa.gov

Links and Resources:

- Childhood Vaccine Program
- Adult Vaccine Program
- Childhood Vaccine Program Training
- Childhood Vaccine Program Storage and Handling
- <u>Temperature Monitoring Logs</u>
- Ultra-Cold Freezer Temperature Monitoring Log (Pfizer COVID-19) Fahrenheit (PDF) I Celsius (PDF)